Adirondack Collection

Hamilton Deck Chair Counter Height

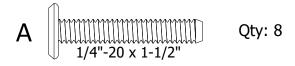
Assembly Guide

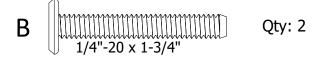
IMPORTANT!

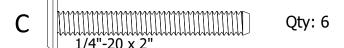
<u>DO NOT fully tighten the bolts</u> until all bolts are started. Once all bolts are inserted, go back & tighten all the bolts.



HARDWARE INCLUDED

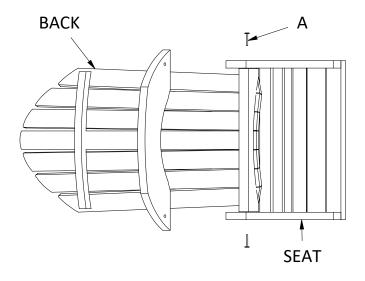






TOOLS INCLUDED





1) Insert (1) "A" Bolt into Lower Hole on Each Side to Attach Seat to Back. Make Sure the Back is Fully Upright. Make Bolts Snug, but Do Not Overtighten.

